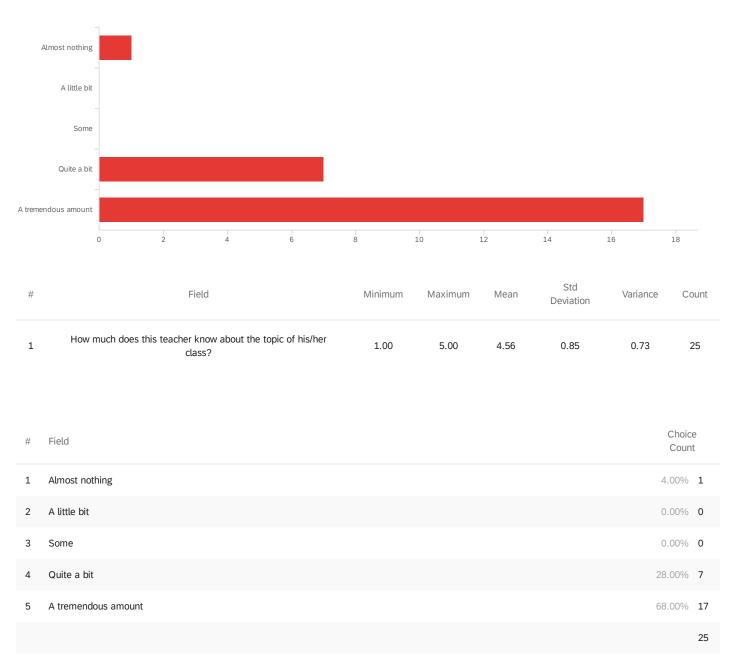
Default Report

Panorama 6-12 April 17, 2023 9:24 AM MDT

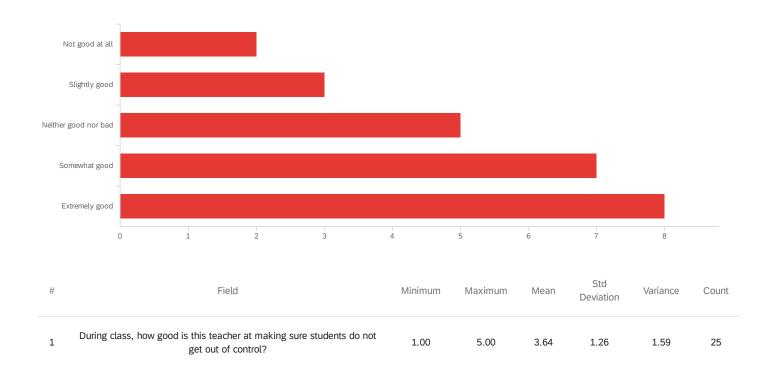
PE-Q1 - How much does this teacher know about the topic of his/her class?



Showing rows 1 - 6 of 6

PE-Q2 - During class, how good is this teacher at making sure students do not get out of

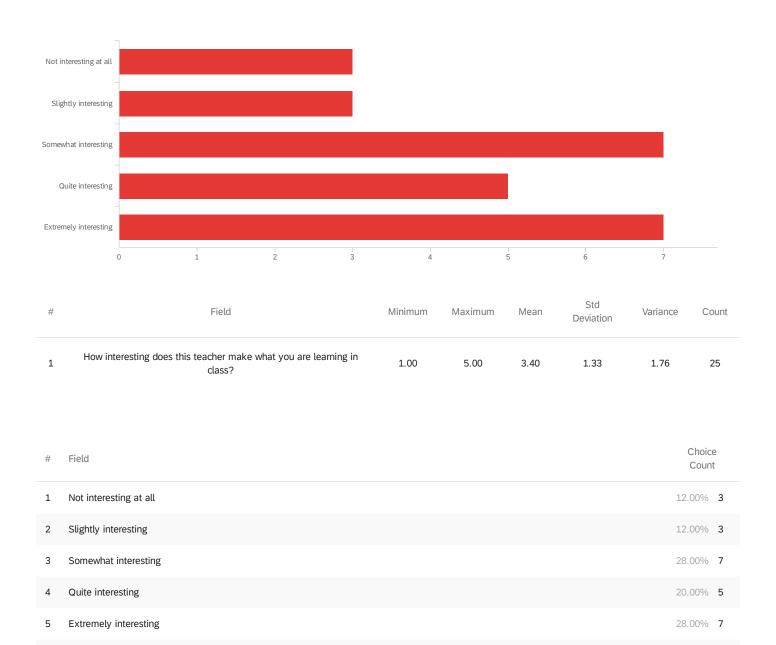
control?



#	Field	Choic Coun	
1	Not good at all	8.00%	2
2	Slightly good	12.00%	3
3	Neither good nor bad	20.00%	5
4	Somewhat good	28.00%	7
5	Extremely good	32.00%	8
			25

Showing rows 1 - 6 of 6

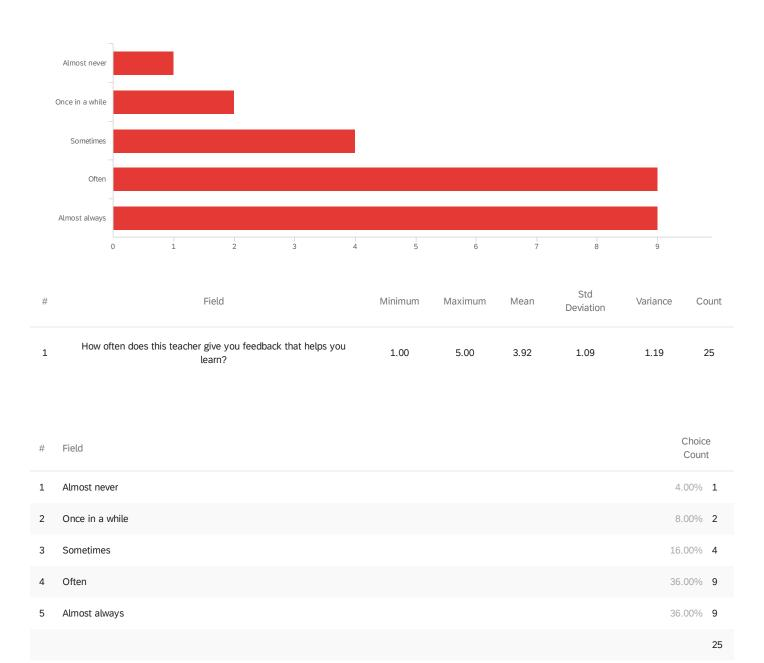
PE-Q3 - How interesting does this teacher make what you are learning in class?



Showing rows 1 - 6 of 6

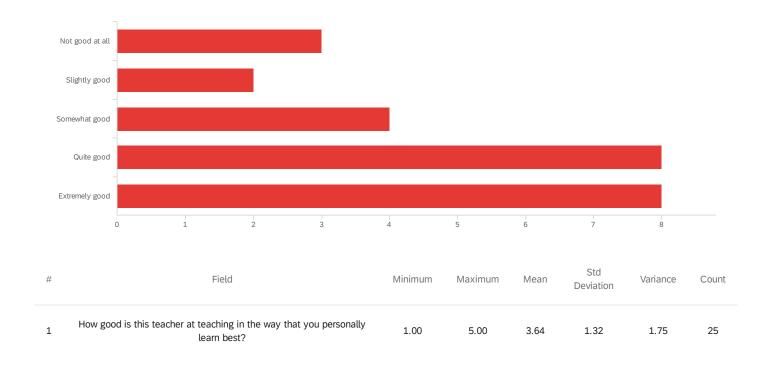
25

PE-Q4 - How often does this teacher give you feedback that helps you learn?



Showing rows 1 - 6 of 6

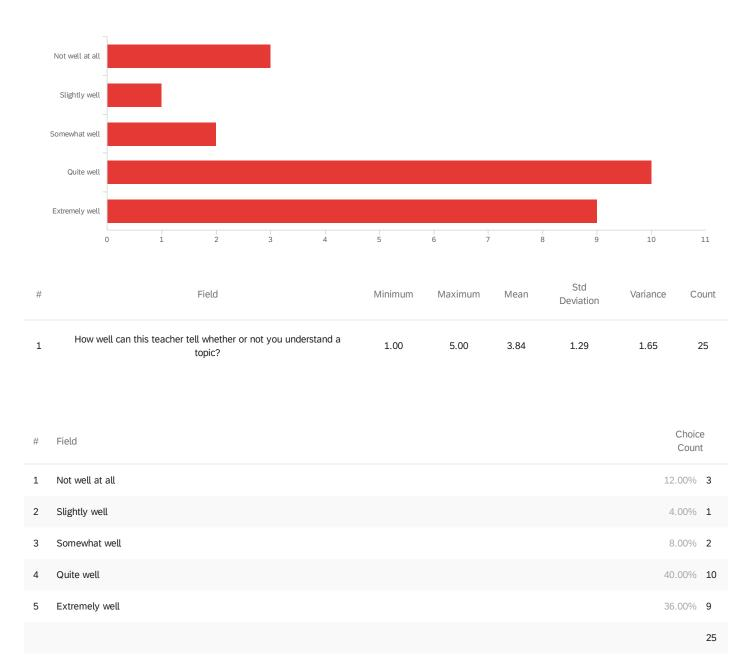
PE-Q5 - How good is this teacher at teaching in the way that you personally learn best?



#	Field	Choic Coun	
1	Not good at all	12.00%	3
2	Slightly good	8.00%	2
3	Somewhat good	16.00%	4
4	Quite good	32.00%	8
5	Extremely good	32.00%	8
			25

Showing rows 1 - 6 of 6

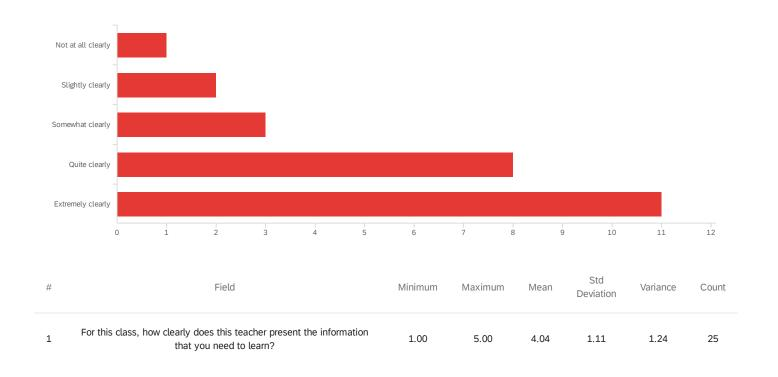
PE-Q6 - How well can this teacher tell whether or not you understand a topic?



Showing rows 1 - 6 of 6

PE-Q7 - For this class, how clearly does this teacher present the information that you

need to learn?

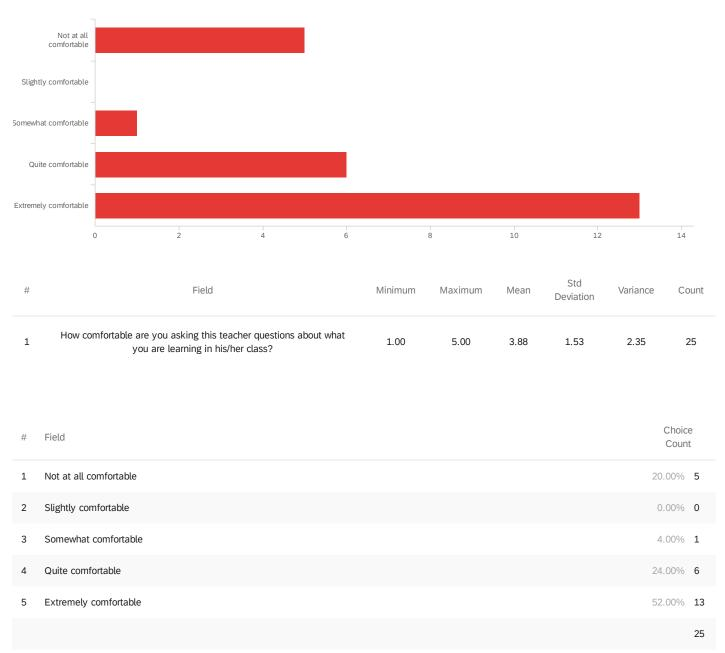


#	Field	Choic Coun	
1	Not at all clearly	4.00%	1
2	Slightly clearly	8.00%	2
3	Somewhat clearly	12.00%	3
4	Quite clearly	32.00%	8
5	Extremely clearly	44.00%	11
			25

Showing rows 1 - 6 of 6 $\,$

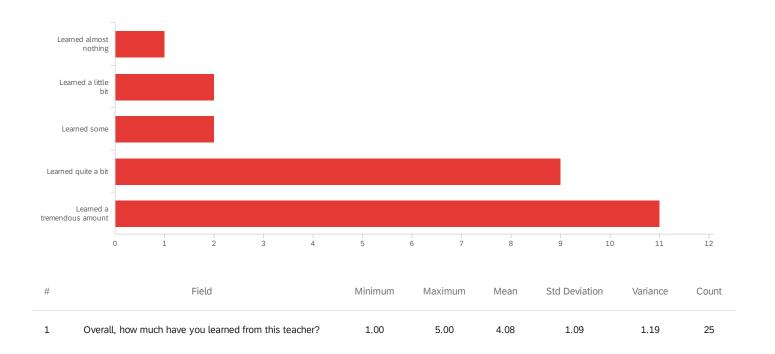
PE-Q8 - How comfortable are you asking this teacher questions about what you are

learning in his/her class?



Showing rows 1 - 6 of 6

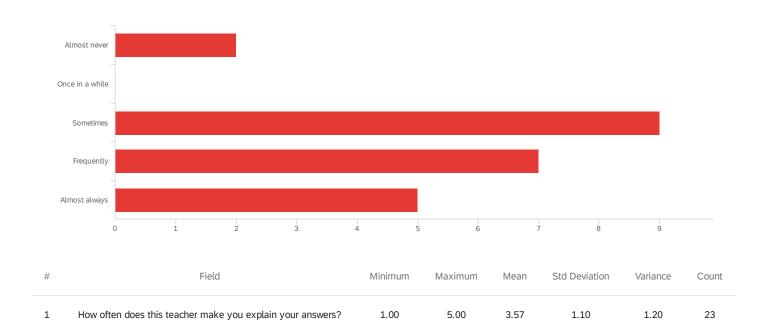
PE-Q9 - Overall, how much have you learned from this teacher?



#	Field	Choice	
1	Learned almost nothing	4.00%	1
2	Learned a little bit	8.00%	2
3	Learned some	8.00%	2
4	Learned quite a bit	36.00%	9
5	Learned a tremendous amount	44.00%	11
			25

Showing rows 1 - 6 of 6

CRE-1 - How often does this teacher make you explain your answers?

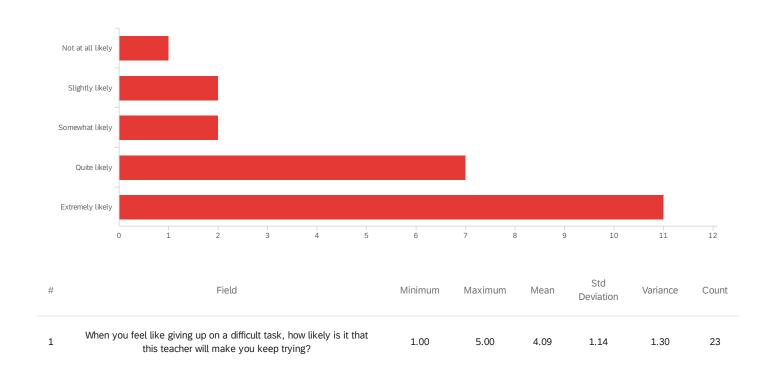


#	Field	Choice Count	
1	Almost never	8.70% 2	2
2	Once in a while	0.00% 0)
3	Sometimes	39.13% 9)
4	Frequently	30.43% 7	,
5	Almost always	21.74% 5	5
		2	23

Showing rows 1 - 6 of 6

CRE-2 - When you feel like giving up on a difficult task, how likely is it that this teacher

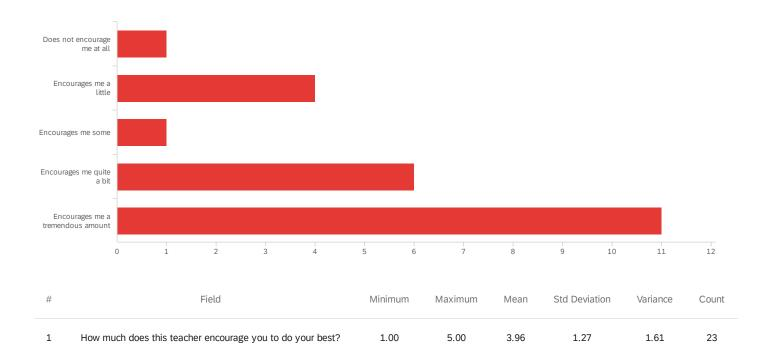
will make you keep trying?



#	Field	Choic Coun	
1	Not at all likely	4.35%	1
2	Slightly likely	8.70%	2
3	Somewhat likely	8.70%	2
4	Quite likely	30.43%	7
5	Extremely likely	47.83%	11
			23

Showing rows 1 - 6 of 6 $\,$

CRE-3 - How much does this teacher encourage you to do your best?



#	Field	Choice Count
1	Does not encourage me at all	4.35% 1
2	Encourages me a little	17.39% 4
3	Encourages me some	4.35% 1
4	Encourages me quite a bit	26.09% 6
5	Encourages me a tremendous amount	47.83% 11
		23

Showing rows 1 - 6 of 6

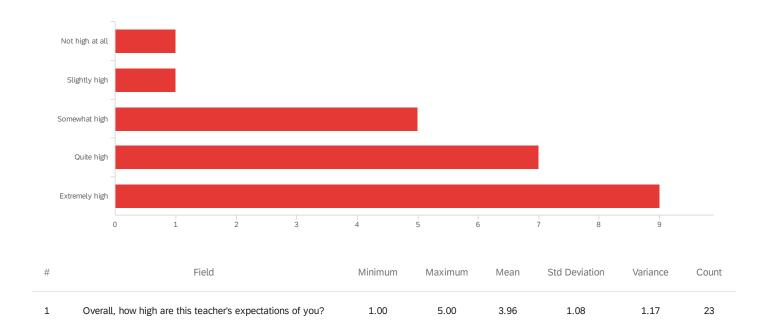
CRE-4 - How often does this teacher take time to make sure you understand the

material?



Showing rows 1 - 6 of 6

CRE-5 - Overall, how high are this teacher's expectations of you?



#	Field	Choic Coun	
1	Not high at all	4.35%	1
2	Slightly high	4.35%	1
3	Somewhat high	21.74%	5
4	Quite high	30.43%	7
5	Extremely high	39.13%	9
			23

Showing rows 1 - 6 of 6

End of Report