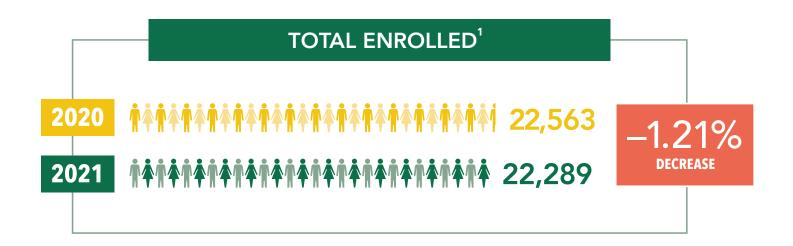
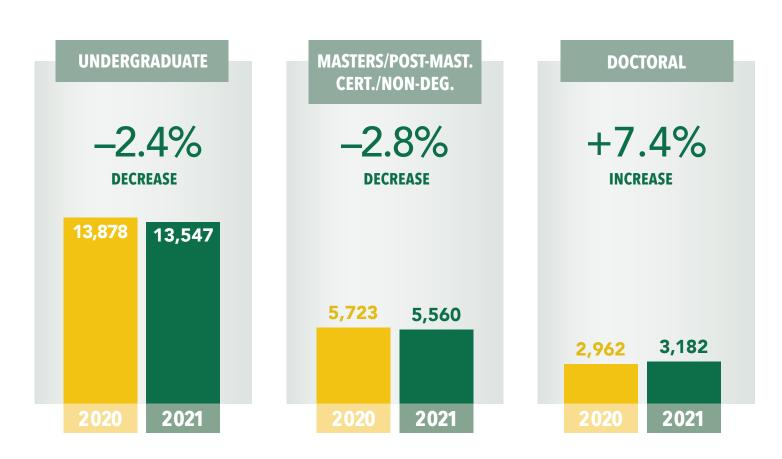
Headcount Enrollment Report





¹Does not include 1,457 full-time advanced professionals



UAB HEADCOUNT ENROLLMENT REPORT FALL SEMESTER 2021

	Undergraduate	Graduate Other	Doctor's - Research/ Scholarship	Doctor's - Professional Practice	Grand Total	Advanced Prof.
Arts and Sciences	5,378	623	257		6,258	19
Business	2,526	995			3,521	0
Dentistry	13	1		306	320	99
Education	1,073	609	94		1,776	0
Engineering	857	443	99		1,399	4
Graduate School		145	4		149	0
Health Professions	1,153	940	136	290	2,519	9
Joint Health Sciences		52	336		388	77
Medicine				676	676	1,224
Nursing	924	1,136	36	629	2,725	3
Optometry		1	21	197	219	18
Provost	1,335	28			1,363	0
Public Health	288	587	79	22	976	4
Grand Total	13,547	5,560	1,062	2,120	22,289	1,457

Graduate Total (Excluding DMD, MD, OD)	7,563	
DMD, MD, OD Total	1,179	

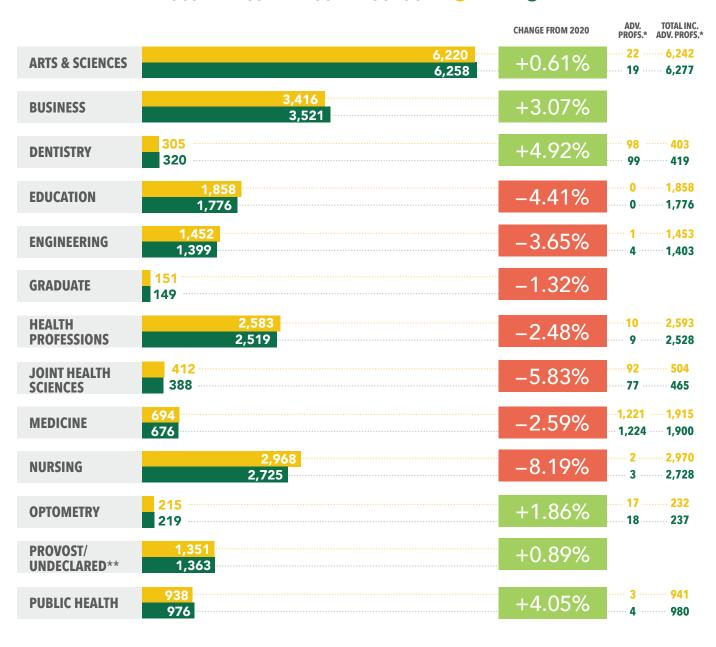
Note: Fall 2010 through Summer 2021, D.Sc. was reported under Doctor's-Other (19), and Ed.D. was reported under Doctor's-Professional Practice (18), per ACHE guidelines. Beginning in Fall 2021, both degree programs are reported under the Doctor's-Research/Scholarship (17) category, consistent with IPEDS guidelines.



2021

Headcount Enrollment Report

PREVIOUS YEAR COMPARISON BY SCHOOL 0 2020 2021





^{** 2021} Provost number includes undeclared majors previously reported under CAS, now listed under Provost.



^{*} Advanced Professionals are interns, residents, and postdoctoral fellows who are here at UAB to participate in specialized training beyond their academic or professional degrees. They are not included in the official totals for reporting.

UAB HEADCOUNT ENROLLMENT PREVIOUS YEAR COMPARISON BY SCHOOL FALL SEMESTER 2021

	2020	2021	Number of Students/Change	Percent Change
Arts and Sciences	6220	6258	38	0.61%
Business	3416	3521	105	3.07%
Dentistry	305	320	15	4.92%
Education	1858	1776	-82	-4.41%
Engineering	1452	1399	-53	-3.65%
Graduate School	151	149	-2	-1.32%
Health Professions	2583	2519	-64	-2.48%
Joint Health Sciences	412	388	-24	-5.83%
Medicine	694	676	-18	-2.59%
Nursing	2968	2725	-243	-8.19%
Optometry	215	219	4	1.86%
Provost	1351	1363	12	0.89%
Public Health	938	976	38	4.05%
Grand Total	22563	22289	-274	-1.21%

